





Information behavior of Kherson residents

Report on the Sociological Online Survey

September

2024

This research was conducted by the Charitable organization "Community Foundation of Kherson "Zakhyst" as a part of it's project implemented under the USAID/ENGAGE activity, which is funded by the United States Agency for International Development (USAID) and implemented by Pact. The contents of this research are the sole responsibility of Pact and it's implementing partners and do not necessary reflect the views of USAID or the United States Government

Reproducing and using any part of this product in any format, including graphic and electronic, copying or any other usage is suitable to reference to the source

Research background



Methodology: An online survey using an interactive structured questionnaire; links to the survey were sent to potential respondents from the database (online research panel of the Kherson community). The sample was based on demographic indicators as of January 1, 2022. Given the indicators, the research margin of error does not exceed 5%, with a probability of 0.95. The sample included Kherson residents both currently residing within the community and those who left Kherson after February 24, 2022 to other regions of Ukraine or abroad. Currently, there is no official data on the migration of Kherson's residents, thus making it impossible to assess the given respondent sample's representativity. However, there are reasons to believe that the ratio of those reporting themselves still residing within the community presented is greater than the actual ratio, which may affect the research results.

Research objective: to find out the peculiar behavior of Kherson residents in the information field.

Sample size: 401 respondents.

Field stage period: August 8 – 24, 2024.

Research client: Community Foundation of Kherson "Zakhyst."

Research prepared by:

- Mykola Homaniuk (Kherson regional branch of the Sociological Association of Ukraine, Chairman),
- Oleh Sinaiuk (New Image Marketing Group LLC, Director),
- Ihor Danylenko (New Image Marketing Group LLC, analyst),
- Roman Rudenko (Kherson Regional Branch of the Sociological Association of Ukraine, analyst).

The research group carries on activities on increasing and improving the online panel of Kherson city community to align it with the general population indicators and invites all Kherson residents to join the panel. This can be done at: https://lemur.ua/sign-up

Key Findings



More than half of the respondents **read the news** several times per day (53%). Almost a quarter (26%) read it every hour, and 17% chose the answer "1-2 times per day."

94% of respondents opted for Telegram channels as the main source of information about the community. Communication with relatives and friends was in second place at 57%. Respondents browse YouTube channels, Facebook, and other websites with similar frequency – 36%, 35%, and 34%, respectively. Viber groups (25%) and TV (17%) were other major sources. Kherson residents living outside the community get information about Kherson mostly through personal contacts (66%), while current community residents choose Viber (30%) and TV (24%) most often.

The top three most popular Telegram channels were Khuyoviy Kherson (77%), Kherson: War without fakes (61%), and Nikolaevsky Vanyok (57%) (by share compared to others). Such Telegram channels as Suspilne Kherson (31%), Kostiantyn Ryzhenko (28%), Most (23%), and Vhoru.Kherson (20%) are also quite popular among surveyed Kherson residents. About 20% of respondents read the Telegram channels of the local authorities.

Respondents read official Telegram channels most frequently. 21% of respondents read the RSA-RMA (military administration at the regional/ oblast level) channel daily, and 22% read the city's military administration channel. The official websites are in second place. 13% (Oblast level RSA-RMA) and 14% (city military administration) of respondents browse them daily. Facebook pages of military administrations are less popular (10% and 9% of daily views, respectively).

Surveyed Kherson residents claimed a higher frequency of using official sources. Thus, 26% and 31% of respondents read the Telegram channels of the RSA-RMA and city military administration daily, their official websites – 20% and 19%, respectively, and Facebook pages – 14% and 13%. Those living outside Kherson use official information resources less. 14% of respondents read the RSA-RMA Telegram channel, and 7% or less – all other resources.



Most often, respondents are looking for information about bombing (82%), community life (71%), air raid alerts (41%), social services (34%), recovery and reconstruction (33%), options to receive humanitarian aid (33%), and contact data of various institutions (29%). Kherson residents living outside the city look for information about bombing (88% to 78% of city residents) and community life (84% to 62%), as well as about recovery and reconstruction (38% to 30%) even more often.

The information the respondents lack most is related to options to obtain humanitarian aid (35%), social services (34%), and recovery (29%). Kherson residents living outside the city mostly lack information about recovery (37% to 23% of city residents) and compensation options (32% to 24%), while city residents more often lack information about the options to receive humanitarian aid (44% to 23%), free counseling (26% to 19%), and transportation (22% to 14%).

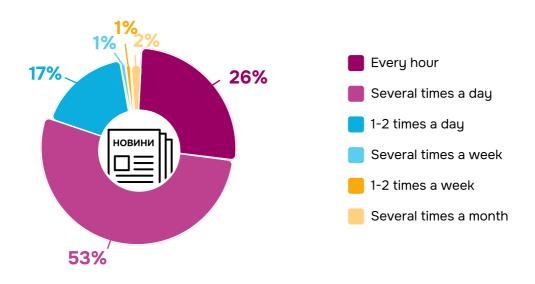
When comparing the information respondents searched for on official channels versus the one they had, we found that respondents had obtained sufficient information on almost all the listed topics before they even started searching for it. This proved that most information was already known, or that it had been successfully shared via other sources other than official channels. There was a lack of information about humanitarian aid, with only 39% of respondents indicating that it was sufficient (although only 33% searched for it). Also, only 47% found sufficient information about compensation for damaged housing (with 25% actively searching for it).

Answer Breakdown



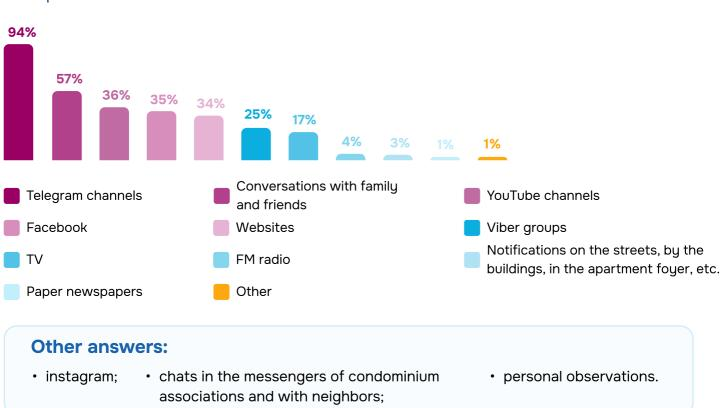
Reading news (N=401), %

Q.: How often do you usually read the news?



Information about the Kherson community (N=401), %

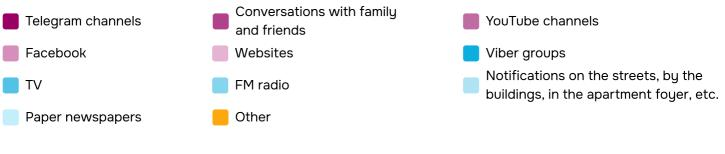
Q.: From what sources do you obtain information about life in the Kherson community?

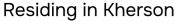


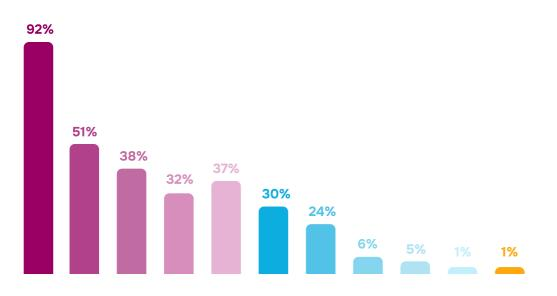
Multiple choice

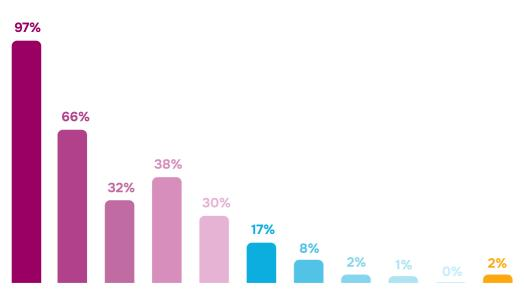


Sources of information about the Kherson community in various groups of Kherson residents







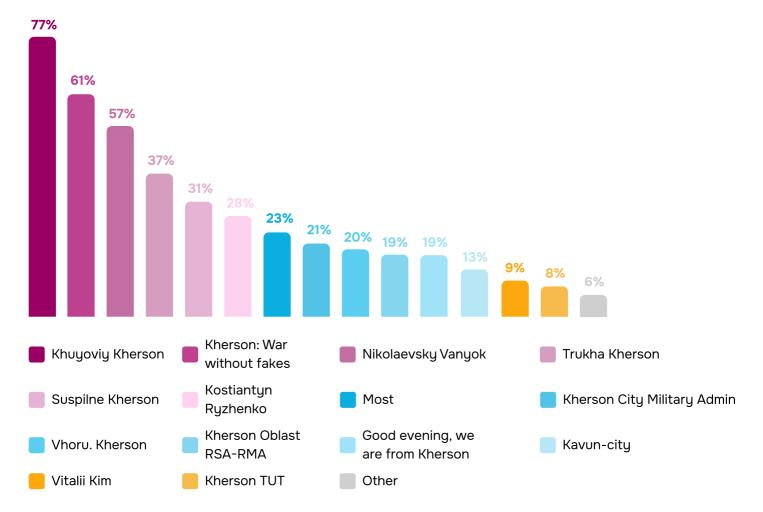




Reading Telegram channels (N=401), %

Q.: Which of the following Telegram channels do you read regularly?





Other answers:

- Blyskavka;
- Ukraine Now;
- Kherson Sho Tam;
- Kherson Info;
- Khersoner;

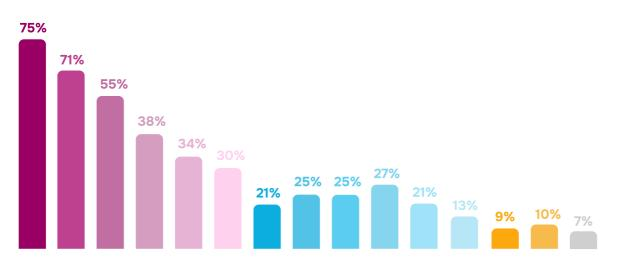
- Kherson Monitoring;
- My Kherson;
- Real Kherson;
- Real Ukraine;
- Roman Mrochko;
- Khersonsky Sanyok;
- censor.net;
- assorted individual Kherson Telegram channels and chats (many);
- local neighborhood groups, etc.

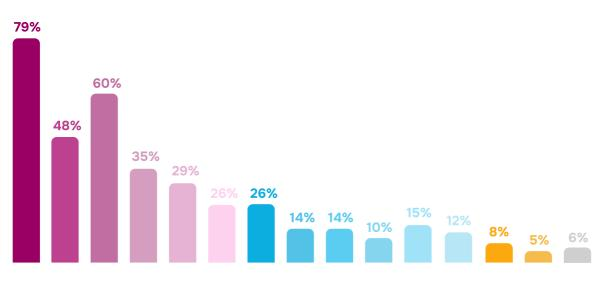


Popularity of channels about the Kherson community in various groups of Kherson residents



Residing in Kherson







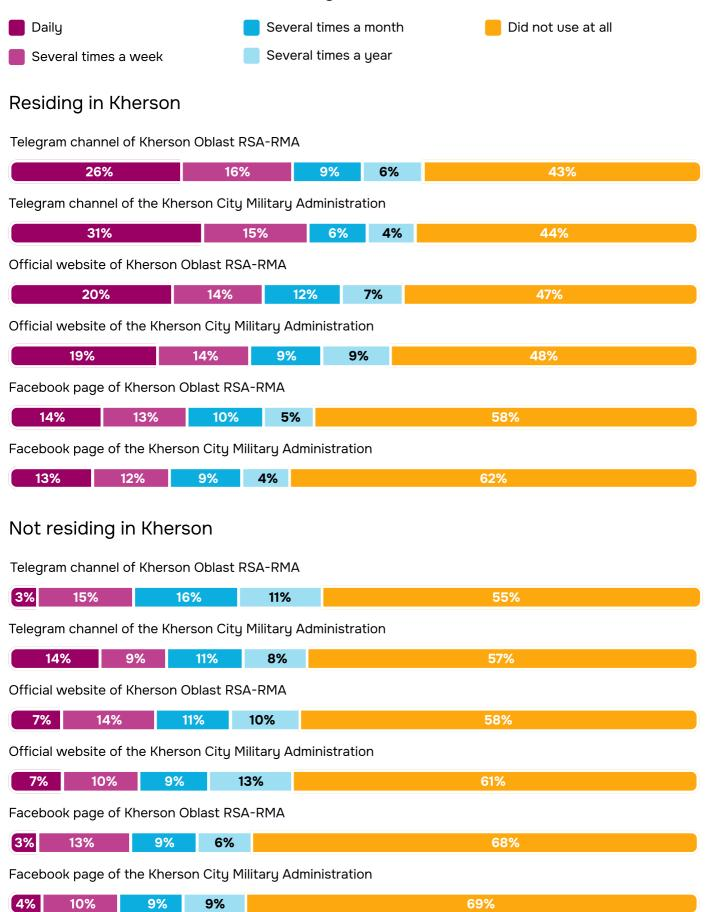
Using official resources (N=401), %

Q.: How often do you use the following official information resources?

Telegram channel of Kherson **Oblast RSA-RMA** 7% 21% 13% 10% 49% Official website of Kherson **Oblast RSA-RMA** 13% 14% 14% 9% 50% Telegram channel of the Kherson City Military Administration 22% 14% 8% 6% 50% Official website of the Kherson City Military Administration 14% 12% 9% 11% 54% Facebook page of Kherson Oblast **RSA-RMA** 10% 5% 10% 13% 62% Facebook page of the Kherson City Military Administration 65% 9% 6% 9% 11% Daily Several times a month Did not use at all Several times a year Several times a week



Use of official resources in various groups of Kherson residents

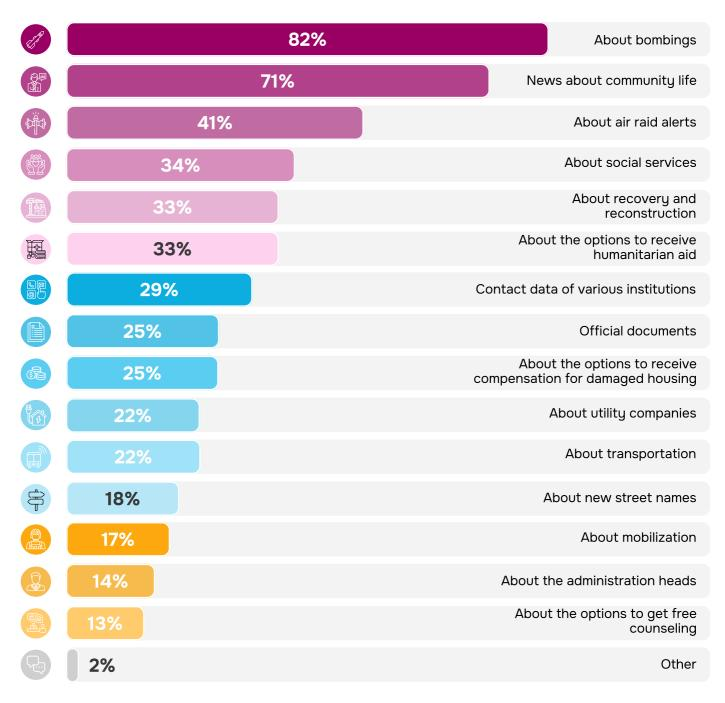




Type of information searched (N=401), %

Q.: What information do you usually search for on community information resources?

Multiple choice



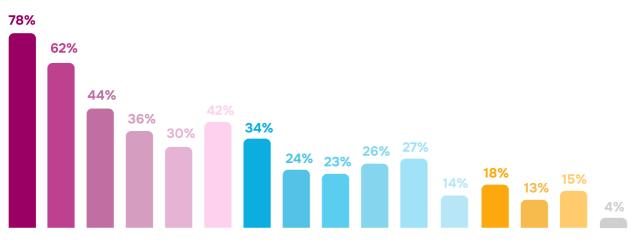
Other answers:

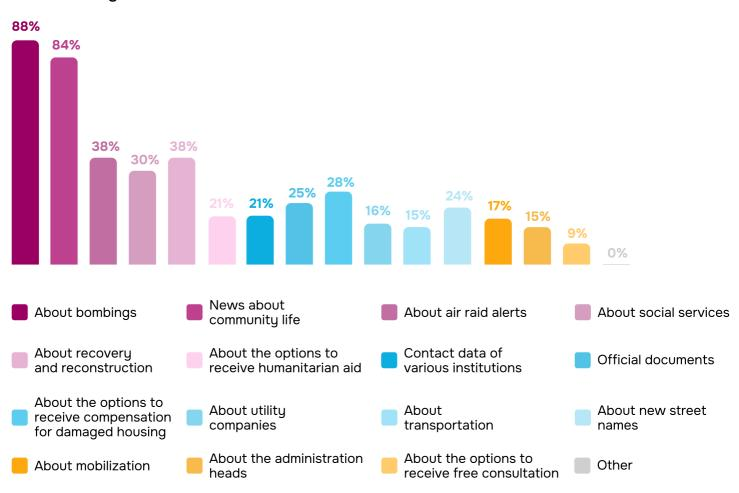
- all of the above;
- about the military and political situation in the country, about the war, Western military aid, etc.



The type of information Kherson residents search for in different groups

Residing in Kherson







The information Kherson residents lack (N=401), %

Q.: What information on the community's official information resources is lacking?

Multiple choice

	35%	About the options to receive humanitarian aid
	34%	About social services
	29%	About recovery
9 2	28%	About the options to receive compensation for damaged housing
	28%	News about community life
C.P	27%	About bombings
e p	25%	Contact data of various institutions
	23%	About the options to get free counseling
	20%	Official documents
	18%	About transportation
	16%	About the administration heads
TT .	15%	About utility companies
	10%	About new street names
	10%	About mobilization
U	6%	About air raid alerts
7.7	6%	Other

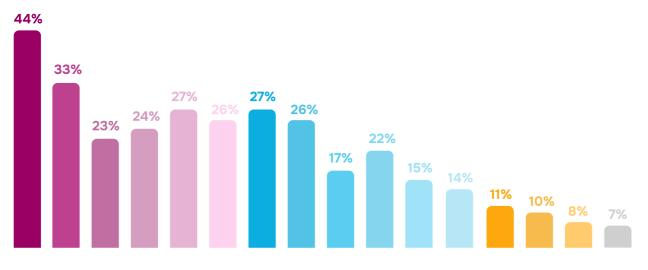
Other answers:

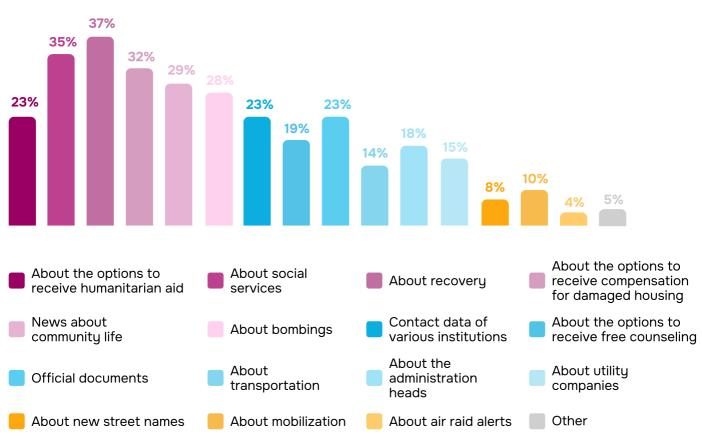
- sufficient information / enough news / I find whatever interests me;
- I don't follow official channels / I don't use the listed resources;
- the way administration allocated money and justification thereof;
- unbiased news, not PR by RMA, etc.



The information Kherson residents lack in their various groups

Residing in Kherson



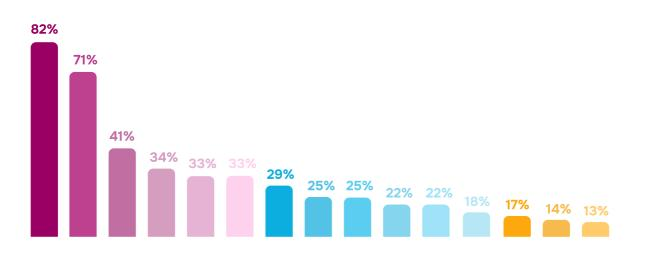




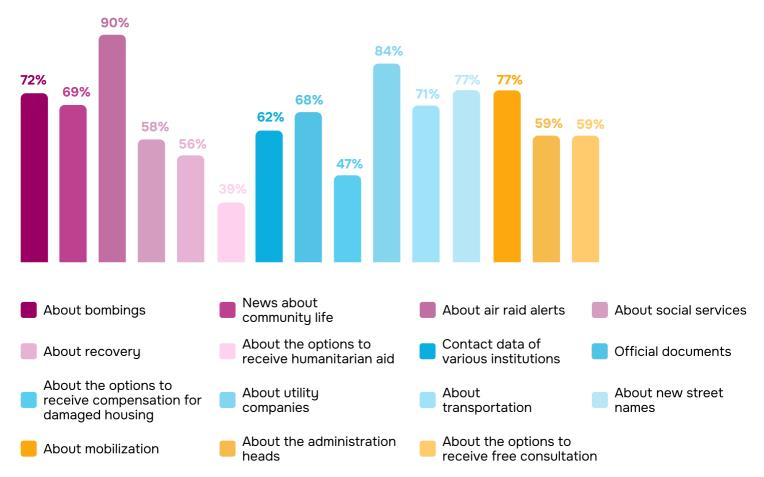
Ratio of information hits among those who searched for it, %

Multiple choice

Searching for information



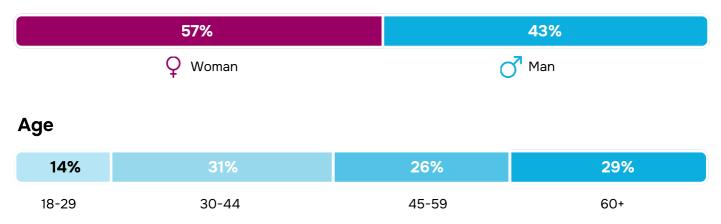
There is sufficient information (among those who searched for it)



Respondents' profile



Gender



Place of residence before February 24, 2022

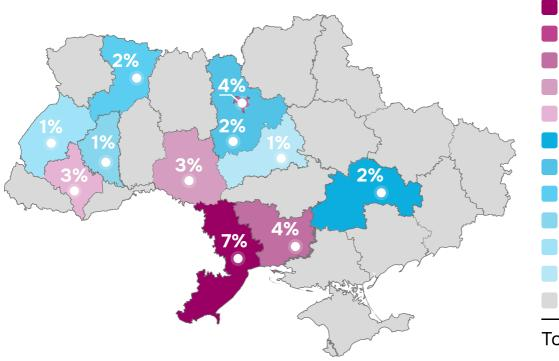
	95%	5%
Kherson	Other areas of Kherson community	

Current place of residence

59%	32%	9%
Kherson	Another region of Ukraine	Abroad
Employment		
24%	Retired	
23%	Unemployed, homen	naker, caring for c
19% 19%	Employed in a public enterprise / institutio	
	Employed in a privat enterprise / organiza	-
	Students	
	Freelancers, self-em	ployed
	Entrepreneurs	
5%	2% 2%	
	Other	



Region of residence (people who changed their place of residence after February 24, 2022)



Odesa Oblast City of Kyiv Mykolaiv Oblast Vinnytsia Oblast Ivano-Frankivsk Oblast Dnipropetrovsk Oblast Kyiv Oblast Rivne Oblast Ternopil Oblast Lviv Oblast Cherkasy Oblast Other oblasts (2%)

Total: **32%**

Country of residence (people who changed their place of residence after 24.02.2022)

